## BURJ BINGHATTI JACOB&CO R E S I D E N C E S

An Iconic Skyscraper Sets to Break a World Record









About the Project


02.

Design Details

03.


Burj Binghatti Jacob & Co Residences

#### The Clouds

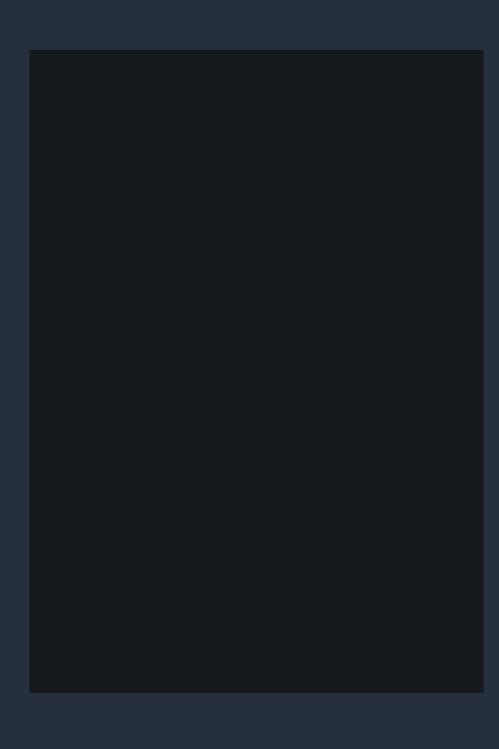


Live Amidst the Clouds

Imagine living amidst the clouds at the peak of one of the tallest hypertowers in the world. Break Binghatti Jacob & Co Residences utterly redefines the notion of a luxuriant contemporary lifestyle in the metropolis, offering impeccable, high-end bespoke living exclusively fashioned for the elite.



### The Clouds






#### The Gems



#### The Gems



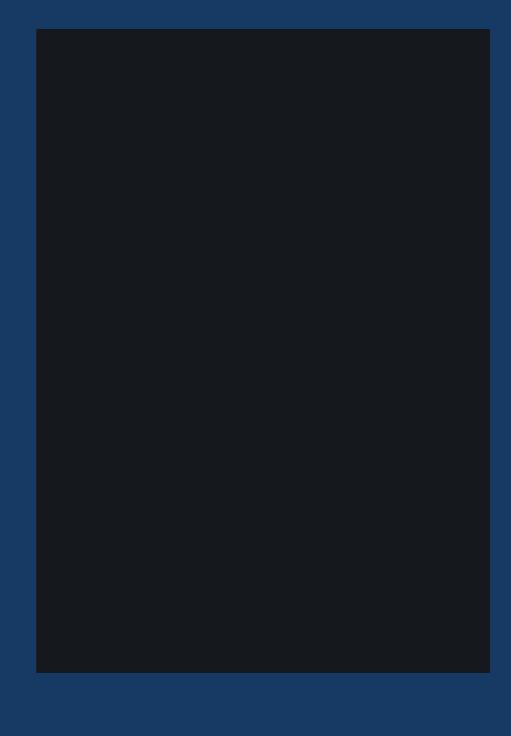
#### Intricate Artistry



## Intricate Artistry



## The Impossible





# The Impossible





01.

About The Project



#### BURJ KHALIFA

SHEIKH ZAYED

ROAD

#### The Map

SLS DUBAI HOTEL & RESIDENCES

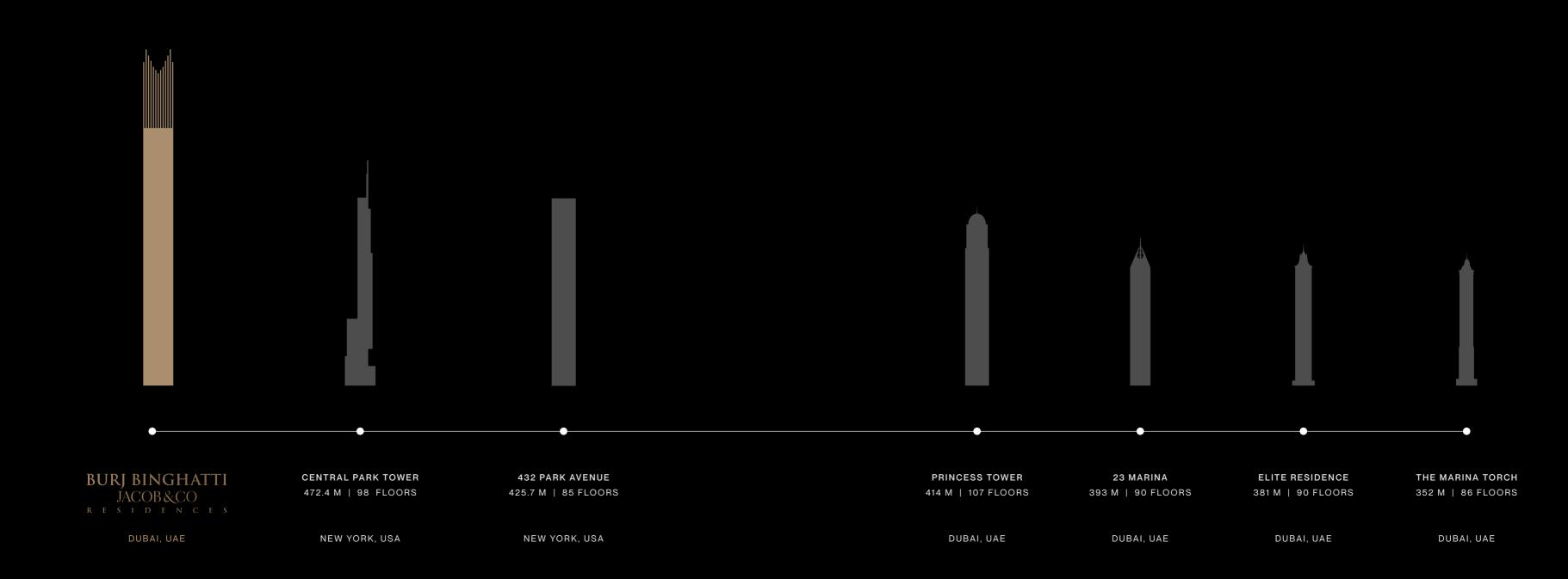
AL KHAIL ROAD PARAMOUNT HOTEL JUMEIRAH BEACH

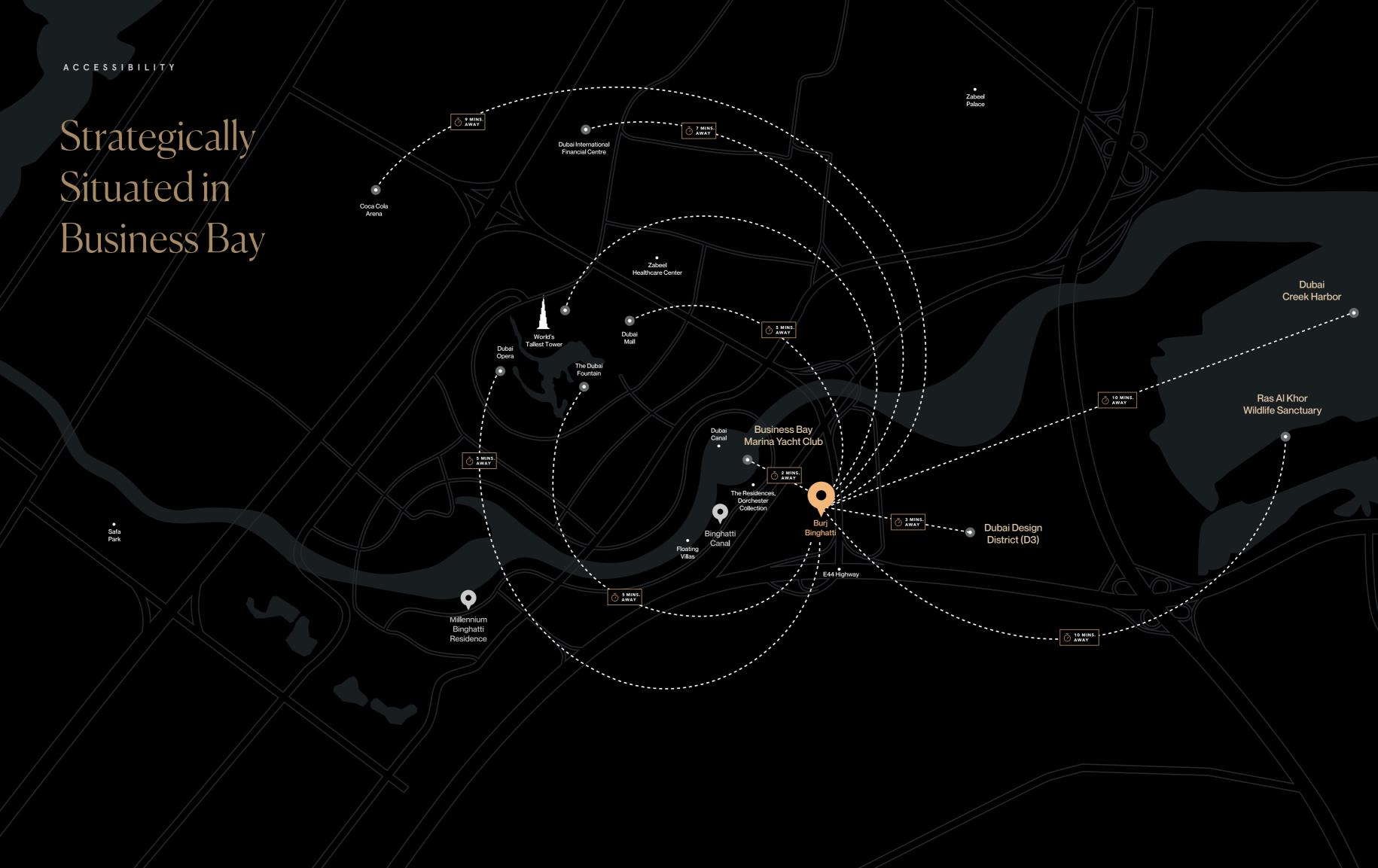
D O W N T O W N

D U B A I

AL JADDAF

#### An Iconic Skyscraper Sets to Break a World Record











**Property Type** Residential Skyscraper Project Facts **Exclusive Bedrooms Suites** Sapphire Suite (2 Bedroom) Emerald Suite (3 Bedroom) **Exclusive Penthouses** Fleurs de Jardin Penthouse Astronomia Penthouse Billionaire Penthouse.

#### Stating Features







CHAUFFEUR SERVICE







TITANIUM ACCESS CARD



ACCESS CARD



LOUNGE















CLEANING SERVICE TRANING SERVICES



02.

Design Details



THE HYPERTOWER


# Live Amidst the Clouds





THE HYPERTOWER


# The Crown



THE HYPERTOWER

#### Design Details







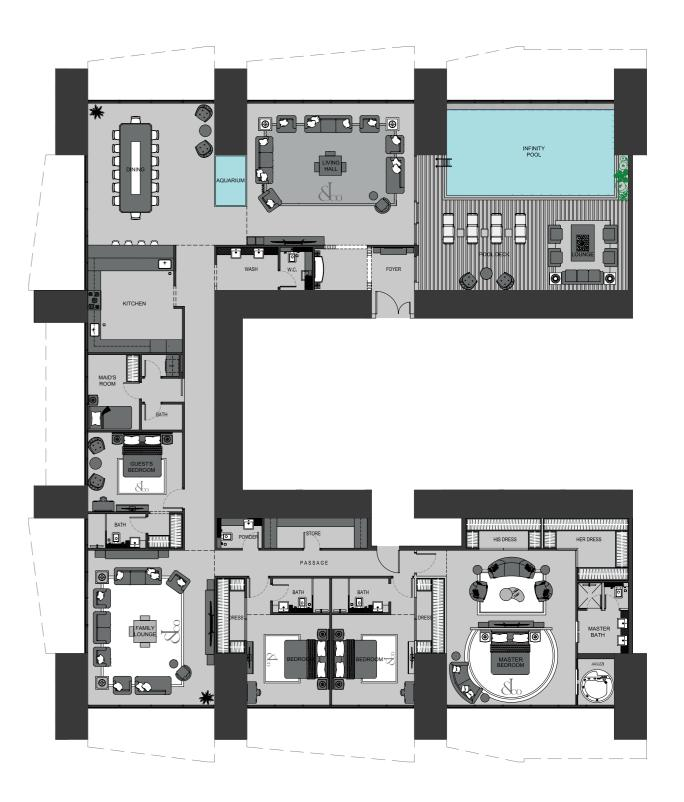






## Fleurs de Jardin Penthouse

Disclaimer: 1. All stated dimensions and services whether in relation to the building, common areas or individual units are subject to government and local authority approvals. Final dimensions and services will be stated in your sales and purchase agreement 2. All room dimensions are measured to structural elements and exclude wall finishes and construction tolerances. 3. All dimensions have been provided by our consultant architects. 4. All materials, dimensions and drawings are approximate. Information is subject to change without notice. 5. Actual suite area may vary from the stated area. Drawings are not to scale. The Developer reserves the right to make any revisions whatsoever including for aesthetic purposes. 6. Calculation of suite area is measured as the area bounded by the centre line of demising or partition walls separating one unit from another unit, the exterior face of all exterior walls, and the exterior face of the corridor wall enclosing the adjoining unit. 7. Calculation of balcony area is measured as the area bounded by the centre line of demising or partition walls separating one unit from another unit, the outmost face of the enclosing guard and the external face of the adjoining balcony. 8. The units are measured at typical floor in the building. Columns may vary in size depending on the floor level. 9. For each unit type, unit sizes and details might be different and your sales and purchase agreement will contain the actual size of each specific unit.

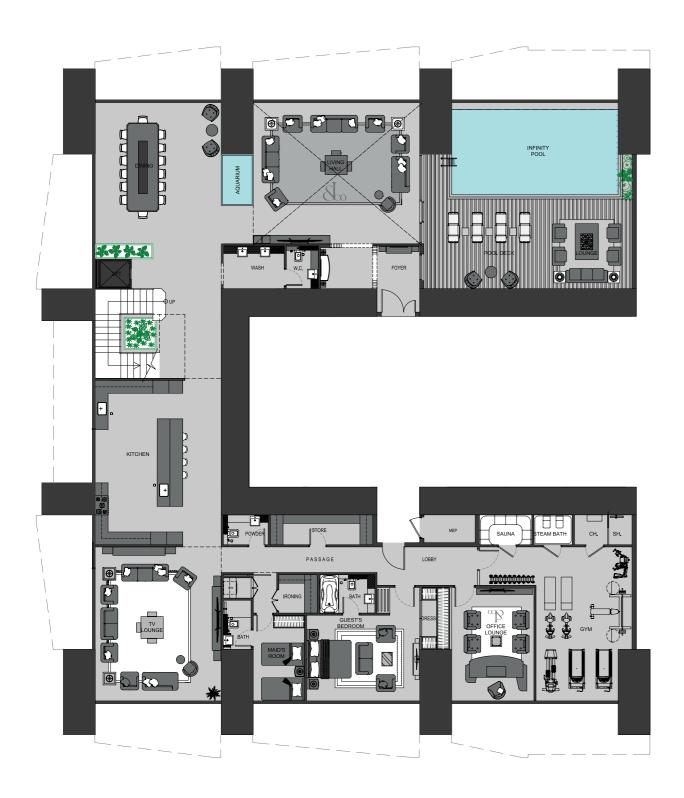




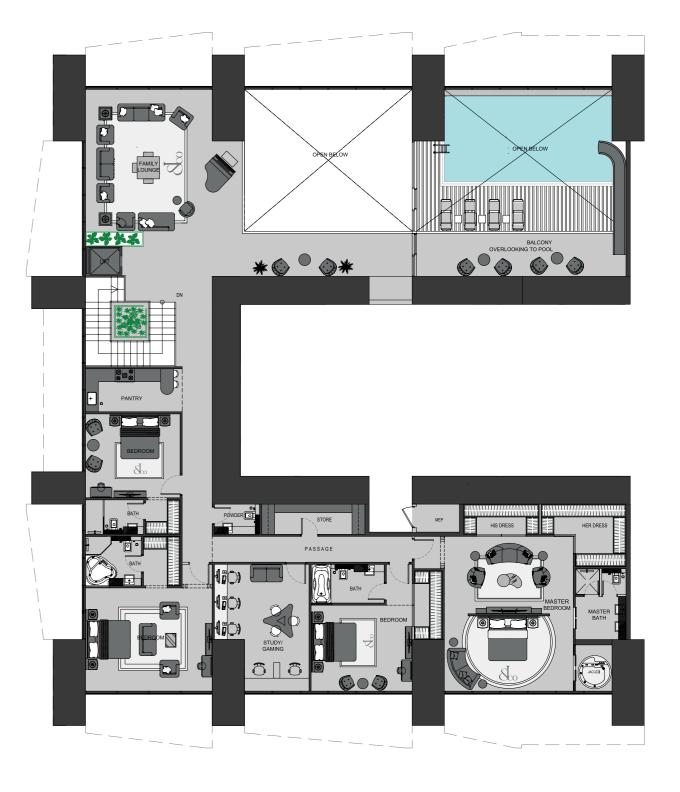




### Astronomia Penthouse



#### **Upper Level**



6. Calculation of suite area is measured as the area bounded by the centre line of demising or partition walls separating one unit from another unit, the exterior face of all exterior walls, and the exterior face of the corridor wall enclosing the adjoining unit. 7. Calculation of balcony area is measured as the area bounded by the centre line of demising or partition walls separating one unit from another unit, the outmost face of the enclosing guard and the external face of the adjoining balcony. 8. The units are measured at typical floor in the building. Columns may vary in size depending on the floor level. 9. For each unit type, unit sizes and details might be different and your sales and purchase agreement will contain the actual size of each specific unit.

Disclaimer: 1. All stated dimensions and services whether in relation to the building, common areas or individual units are subject to government and local authority approvals. Final dimensions and services will be stated in your sales and purchase agreement 2. All room dimensions are measured to structural elements and exclude wall finishes and construction tolerances. 3. All dimensions have been provided by our consultant architects. 4. All materials, dimensions and drawings are approximate. Information is subject to change without notice. 5. Actual suite area may vary from the stated area. Drawings are not to scale. The Developer reserves the right to make any revisions whatsoever including for aesthetic purposes.

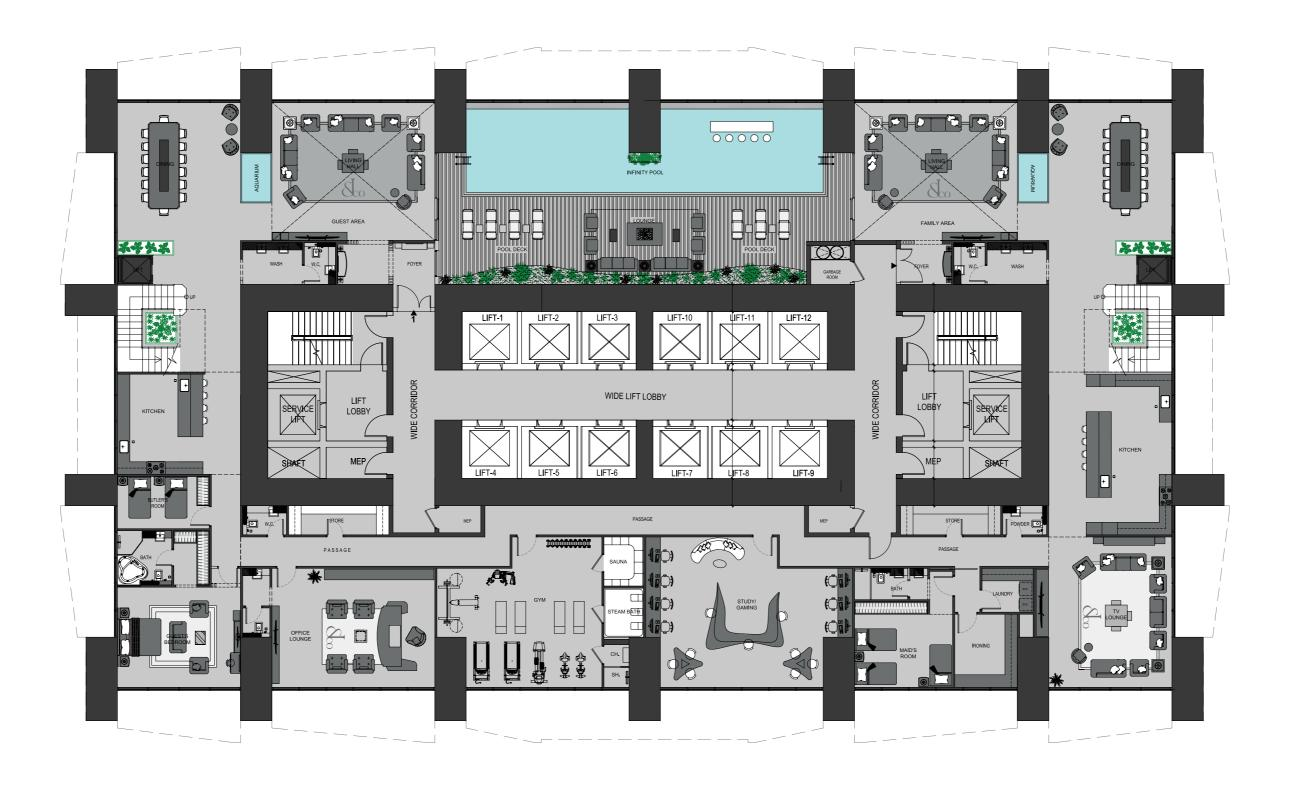




## Billionaire

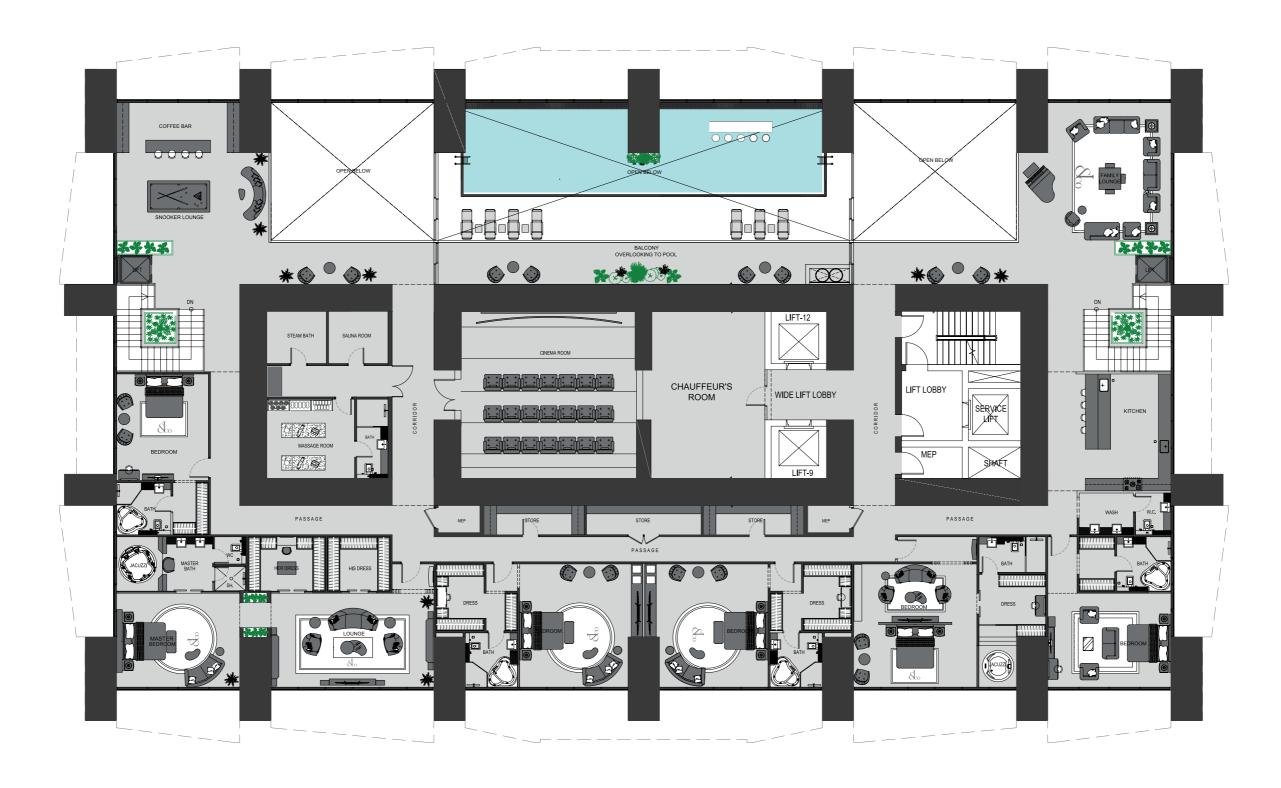


### Billionaire Penthouse



#### Billionaire Penthouse

#### **Upper Level**




# Billionaire Penthouse





CROCODILE LEATHER +
BRUSHED BRASS + COLORED
HI - GLOSS MDF PANEL



STONE CALACATTA

MARBLE



HI - GLOSS MDF



BLACK EUCALYPTUS PARQUET



BRUSHED BRASS



SPECIALIZED TINTED









The Zenith of
Artistry and Opulence



